



Allianz Income and Growth AE – AM – USD

Monthly Report March 2025



This is a marketing communication. Please refer to the prospectus of the Fund and to the Key Investor Information Document before making any final investment decisions.

Investment Objective

The primary objective of the fund is to invest at least 98% of NAV into the Master Fund to gain the exposure and ensure that investors will benefit from the expertise and investment decisions made by the Master Fund's manager.

Master Fund

Allianz Income and Growth - AM - USD Fund for high-yield and convertible bonds and equities from the U.S. (with supplemental option strategy). The investment objective is to attain capital growth and regular income over the long term.

Key Information

ISIN	AEC01451A241
Bloomberg ticker	ALIGAAM UH Equity
Benchmark	No Benchmark
Fund manager	Daman Investments PSC
Investment advisor	Allianz Global Investors GmbH
Fund administrator	Standard Chartered Bank UAE
Custodian bank	Standard Chartered Bank UAE
Auditor	PricewaterhouseCoopers Limited
Launch date	9/27/2024
Fund net assets	10,307,678.17 USD
Share class net assets	10,307,678.17 USD
Financial year end	9/30/
Distribution payout on 03/20/25	0.066 USD
Distribution frequency	Monthly
Domicile	AE
Base currency	USD

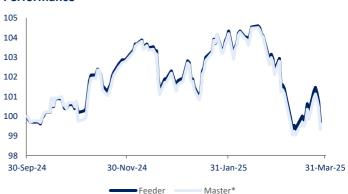
Opportunities

- + Attractive potential returns of equities, high-yield bonds and convertible bonds
- + Investments specifically in the U.S. capital market
- + Currency gains possible in unhedged share classes
- + Broad diversification across numerous securities
- Potential additional returns from security analysis and active management

Risks

- Equities, high-yield bonds and convertible bonds may be subject to volatility and loss risks
- Underperformance of the feeder fund compared to the master fund is possible
- Currency losses possible in unhedged share classes
- Limited participation in the potential of individual securities
- Success of single security analysis and active management not guaranteed

Performance



*Master Fund – Allianz Income and Growth Class AM USD

Risk / Return Ratios

Sharpe ratio	-
Annualized Volatility (%)	7.11%
*Cinco incontion	

Fee Structure

TER (%)	1.55%

Performance*

	1M	3M	6M	YTD	1Y	Inception
Fund	-2.56%	-2.06%	-0.30%	-2.06%	-	-0.30%

^{*}Past performance does not predict future returns; total return including dividends. Please note that the performance of the feeder fund reflects the performance of the master fund. For performance details of the master fund, please see page 2 of this document.

Disclaimer This document has been prepared by Daman Investments PSC and is for private use only. The document is for information purpose only and it does not constitute investment advice nor is it intended to be an offer to buy or sell or a solicitation of an offer to buy or sell any investment product(s)/asset class(es) described in this document may not be eligible for sale or subscription in all jurisdictions or to certain categories of investors. This document is intended for publication and distribution to the recipient only and may not be passed on or disclose to any other persons. This document is intended for distribution to a person or within a jurisdiction where such distribution would be restricted or illegal. It is the responsibility of any person in possession of this document to investigate and observe all applicable laws and regulation of the relevant jurisdiction. This document may not be conveyed to or used by a third party without our express consent. Daman Investments PSC is not responsible for any error which may be occasioned at the time of printing of this document. The investment product(s)/asset class(es) described in this document is/are destined to investor(s) who possess sufficient knowledge, based on their own experience, to evaluate the advantages and the risks inherent to such investment product(s)/asset class(es). Prior to making an investment decision, you should conduct such investigation and analysis regarding the investment product(s)/asset class(es) described herein as you deem appropriate and to the extent you deem necessary, obtain independent advice from competent legal, financial, tax, accounting and other professionals, to enable you to understand and recognize fully the legal, financial, tax and other risks arising in respect of such investment product(s)/asset class(es) and the purchase, holding and/or sale thereof. Daman Investments PSC hereby expressly disclaims any obligation, or liability whatsoever, and it shall not be responsible under any circumstances or in any

Daman Investments PSC ("Daman") is a private joint stock company operating under the regulation, control, and supervision of the Securities & Commodities Authority of the UAE ("SCA"). Daman is licensed and authorised by the SCA-License Number-301043 for the conduct of the following financial activities: (i) Portfolios Management (Category 2- Dealing in Investment); (ii) Investment Fund Management. (Category 2- Dealing in Investment); and (iii) Promotion (Category 5- Arranging and Advice).

The correspondence address for Daman is P.O. Box 9436, Suite 601, 6th Floor, Shiekh Rashid Tower, Dubai World Trade Centre, Dubai, United Arab Emirates. The email address for Daman is cs@daman.ae. Landline number is (04) 332 4440.

4440.

أمن المرابة الأشطة المالية التالية: (أ) إبارة المحافظ (الفقة 2- التعامل في الاستثمار) هي شركة مساهمة خاصة تعمل تحت تنظيم ، رقابة وإشراف هيئة الأوراق المالية والسلع في دولة الإمارات العربية المتحدة ("الهيئة"). ضمان للاستثمار شرمخ ("ما الترفيص - 10308) هي الاستثمار (الفقة 2- التعامل في الاستثمار)؛ و(ج) التوريح (الفقة 5- الترفيب و الفشورة).





Allianz Income and Growth - AM - USD ("Master Fund")

Monthly Report March 2025



This is a marketing communication. Please refer to the prospectus of the Fund and to the Key Investor Information Document before making any final investment decisions.

Investment Objective

The Master fund mainly invests in a combination of equity instruments, high-yield and convertible bonds from corporate issuers domiciled in the U.S.A. or Canada. The Master Fund's investment objective is to attain capital growth and regular income over the long term.

Key Information

ISIN	LU0820561818
Bloomberg ticker/ Reuters Ticker	ALLIGAM LX
Benchmark	No Benchmark
EU SFDR Category	Article 6
Management Company	Allianz Global Investors GmbH, Luxembourg
Investment manager	Voya Investment Management Co. LLC
Custodian bank	State Street Bank International GmbH - Luxembourg branch
Launch date	10/16/2012
Net assets	49,883.05 mn. EUR
Share class volumes	26,637.19 mn. USD
Financial year end	9/30/
Distribution payout on 03/31/25	0.055 USD
Distribution frequency	Monthly
Registered for sale in	AT, BH, BW, CH, CZ, DE, DK, ES, FI, FR, GB, GR, HK, IE, IT, KR, LU, MO, NL, NO, PL, PT, SE, SG, TW, SA
Number of Holdings	424

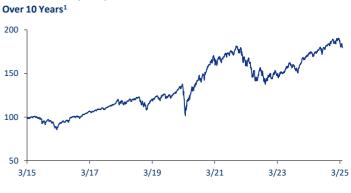
Opportunities

- Attractive potential returns of equities, high-yield bonds and convertible bonds
- + Investments specifically in the U.S. capital market
- + Currency gains possible in unhedged share classes
- + Broad diversification across numerous securities
- Potential additional returns from security analysis and active management

Risks

- Equities, high-yield bonds and convertible bonds may be subject to volatility and loss risks
- Underperformance of the feeder fund compared to the master fund is possible
- Currency losses possible in unhedged share classes
- Limited participation in the potential of individual securities
- Success of single security analysis and active management not guaranteed

Performance (USD)

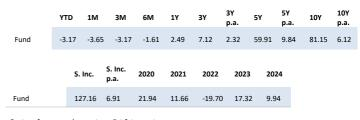


Risk / Return Ratios

Fund (base value=100)

	3 Years	5 Years
Sharpe ratio	-0.20	0.58
Volatility (%)	11.45	12.02

Performance History (%)



Past performance does not predict future returns

١.

Top 10 Holdings (%)

NVIDIA CORP	1.77
APPLE INC	1.76
MICROSOFT CORP	1.43
AMAZON.COM INC	1.41
WELLS FARGO & COMPANY L FIX 7.500% 17.04.2198	1.04
META PLATFORMS INC-CLASS A	0.94
WELLTOWER OP LLC CONV FIX 3.125% 15.07.2029	0.93
MASTERCARD INC - A	0.90
TENET HEALTHCARE CORP FIX 6.125% 01.10.2028	0.87
GLOBAL PAYMENTS INC CONV FIX 1.500% 01.03.2031	0.74
Total	11.79

- 1. If the currency in which the past performance is displayed differs from the currency of the country in which the investor resides, then the investor should be aware that due to the exchange rate fluctuations the performance shown may be higher or lower if converted into the investor's local currency.
- . This is for guidance only and not indicative of future allocation. Securities mentioned in this document are for illustrative purposes only and do not constitute a recommendation or solicitation to buy or sell any particular security. These securities will not necessarily be comprised in the portfolio by the time this document is disclosed or at any other subsequent date.

Disclaimer This document has been prepared by Daman Investments PSC and is for private use only. The document is for information purpose only and it does not constitute investment advice nor is it intended to be an offer to buy or sell or a solicitation of an offer to buy or sell or a solicitation of an offer to buy or sell any investment product(s)/asset class(es) mentioned in this document, nor an incentive to invest. The investment product(s)/asset class(es) described in this document may not be eligible for sale or subscription in all jurisdictions or to certain categories of investors. This document is not intended for distribution to a person or within a jurisdiction where such distribution would be restricted or illegal. It is the responsibility of any person in possession of this document to investigate and observe all applicable laws and regulation of the relevant jurisdiction. This document may not be conveyed to or used by a third party without our express consent. Daman Investments PSC is not responsible for any error which may be occasioned at the time of printing of this document. The investment product(s)/asset class(es) described in this document is/are destined to investor(s) who possess sufficient knowledge, based on their own experience, to evaluate the advantages and the risks inherent to such investment product(s)/asset class(es). Prior to making an investment decision, you should conduct such investigation and analysis regarding the investment product(s)/asset class(es) described herein as you deem appropriate and to the extent you deem necessary, obtain independent advice from competent legal, financial, tax, accounting and other professionals, to enable you to understand and recognize fully the legal, financial, tax and other risks arising in respect of such investment PSC hereby expressly disclaims any or liability whatsoever, and it shall not be responsible under any circumstances or in any way, irrespective, contractual or non-contractual for any fiduciary responsibility or liability

Daman Investments PSC ("Daman") is a private joint stock company operating under the regulation, control, and supervision of the Securities & Commodities Authority of the UAE ("SCA"). Daman is licensed and authorised by the SCA-License Number-301043 for the conduct of the following financial activities: (i) Portfolios Management (Category 2- Dealing in Investment); (ii) Investment Fund Management. (Category 2- Dealing in Investment); and (iii) Promotion (Category 5- Arranging and Advice).

The correspondence address for Daman is P.O. Box 9436, Suite 601, 6th Floor, Shiekh Rashid Tower, Dubai World Trade Centre, Dubai, United Arab Emirates. The email address for Daman is cs@daman.ae. Landline number is (04) 332 4140.

المسائل الاستثمار شرع خ ("ضمان") هي شركة مساهمة خاصة تعمل تحت تنظيم ، وقاية وإشراف هيئة الأوراق السائلية والسلم في دولة الإمرات العربية المتحدة ("البيئيّة"). ضمان سرخصة وخاصعة البيئة - وقم التركيف والمتعال في الاستثمار)؛ ورج التوريج (الفئة 2-التعال في الاستثمار)؛ ورج التوريج (الفئة 2-التعال في الاستثمار)؛ ورج التوريج (الفئة 3-التركيف والمشروة).

1 من المسائلية والمسائلية والشامة في الاستثمار اللغة 2-التركيف والمسائلية والسائلية والسائلية والسائلية والمسائلية والشامة المتعال في الاستثمار اللغة 10 من التوريخ التور